done!
seguridad inteligente

Manual instalación IVMS 4000

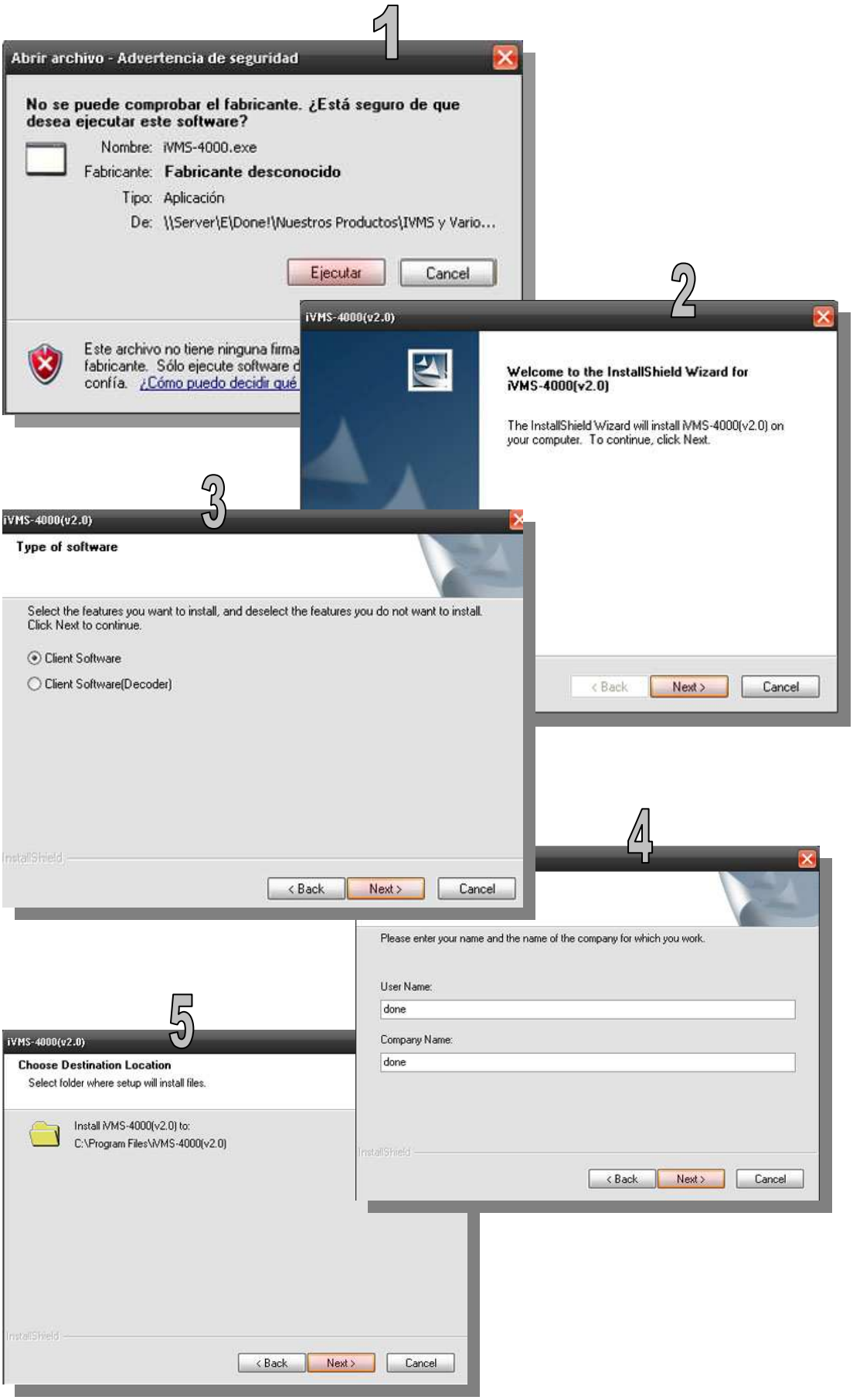

6

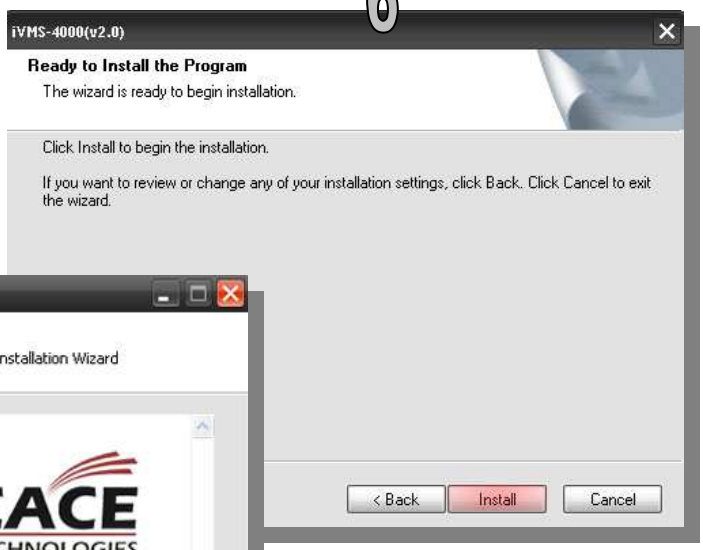
iVMS-4000(v2.0)
Ready to Install the Program
The wizard is ready to begin installation.
Click Install to begin the installation.
If you want to review or change any of your installation settings, click Back. Click Cancel to exit the wizard.
< Back
Install
Cancel

7

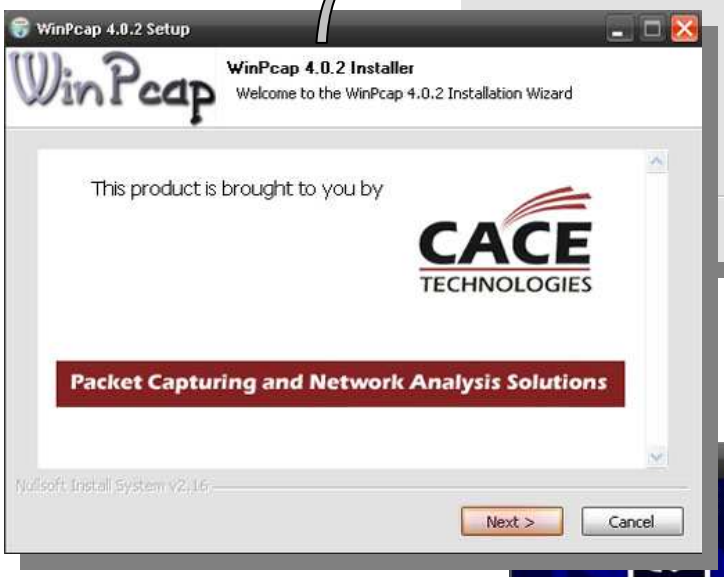
WinPcap 4.0.2 Setup
WinPcap 4.0.2 Installer
Welcome to the WinPcap 4.0.2 Installation Wizard
This product is brought to you by
CACE TECHNOLOGIES
Packet Capturing and Network Analysis Solutions
Nullsoft Install System v2.16
Next >
Cancel

8

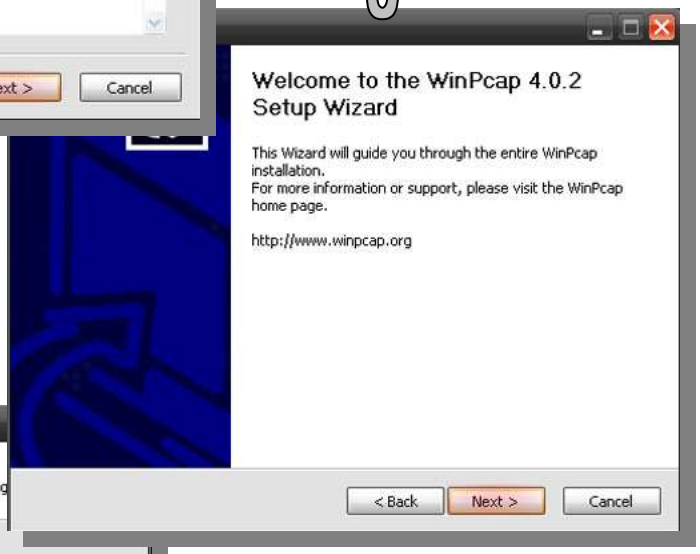
Welcome to the WinPcap 4.0.2 Setup Wizard
This Wizard will guide you through the entire WinPcap installation.
For more information or support, please visit the WinPcap home page.
http://www.winpcap.org
< Back
Next >
Cancel

9

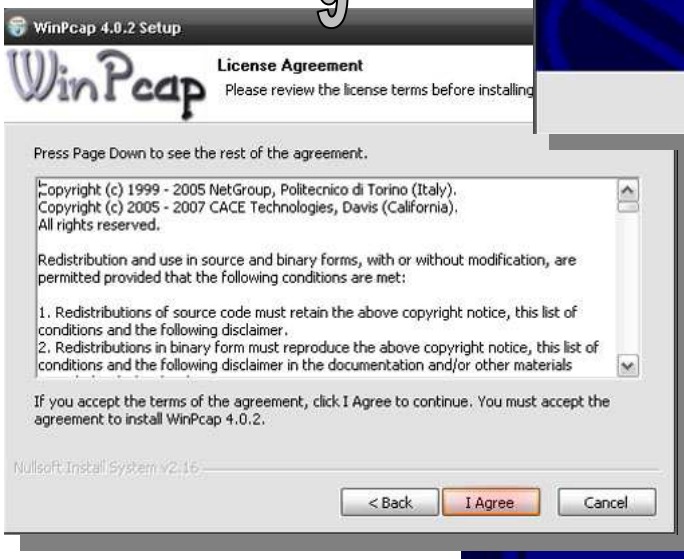
WinPcap 4.0.2 Setup
License Agreement
Please review the license terms before installing
Press Page Down to see the rest of the agreement.
Copyright (c) 1999 - 2005 NetGroup, Politecnico di Torino (Italy).
Copyright (c) 2005 - 2007 CACE Technologies, Davis (California).
All rights reserved.
Redistribution and use in source and binary forms, with or without modification, are permitted provided that the following conditions are met:
1. Redistributions of source code must retain the above copyright notice, this list of conditions and the following disclaimer.
2. Redistributions in binary form must reproduce the above copyright notice, this list of conditions and the following disclaimer in the documentation and/or other materials
If you accept the terms of the agreement, click I Agree to continue. You must accept the agreement to install WinPcap 4.0.2.
Nullsoft Install System v2.16
< Back
I Agree
Cancel

10

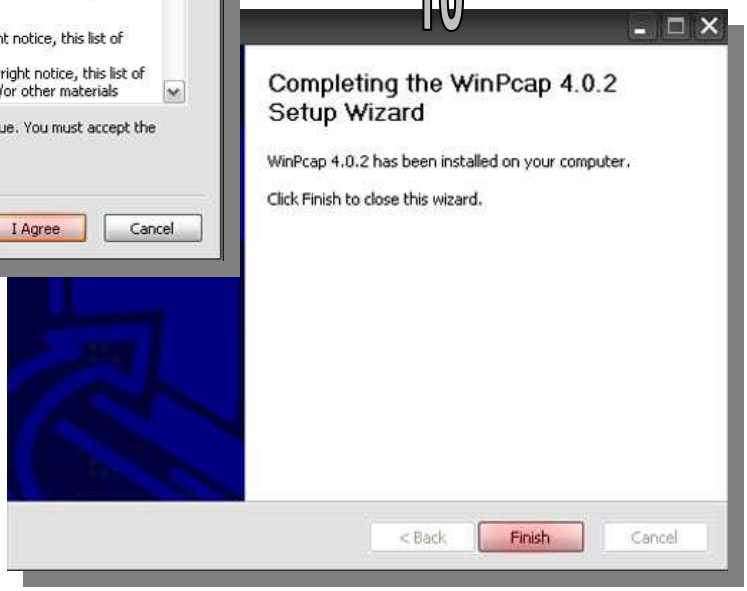
Completing the WinPcap 4.0.2 Setup Wizard
WinPcap 4.0.2 has been installed on your computer.
Click Finish to close this wizard.
< Back
Finish
Cancel